
# Mooney<sup>™</sup> Flexflo<sup>™</sup> Surge Relievers


Fast, reliable pipeline protection

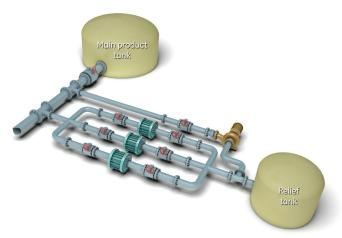


A transient pressure surge develops when there is a change in liquid flow velocity. The greater the change in flow velocity, the higher the pressure will rise. These pressure surges can travel through a pipeline at sonic velocities, and if left unabated, can cause serious damage and costly inspection of the line.









Surge Sources

Typical Application Installation



#### Surge sources include

- Valves opening and closing
- Pumps starting or stopping
- ESD devices engaging
- · Check valves actuating
- Sudden demand variation

Baker Hughes Flexflo Surge Relievers and regulators have been protecting pipelines all around the world for over 50 years. Flexflo Surge Relievers are durable, reliable, and extremely fast acting.

When loaded with nitrogen, Flexflo valves are capable of relieving fast acting transient surges. For overpressure conditions where pressure is building steadily, or in cases with less demanding speed requirements, some models can be operated with a pilot and process fluid. A variety of materials are available to match each individual application.


# Applications for the Flexflo line include

- Loading/unloading terminals
- Tank farms
- Refineries
- Storage
- Floating production, storage, and offloading (FPSO)
- Offshore platform
- Mining
- Transmission and distribution pipelines
- Power plants

#### **Principles of Operation**

Flexflo valves share a common basic principle of operation.

They consist of a slotted core, around which a tube is stretched. This tube is the Flexflo Surge Reliever's only moving part. The process fluid expands the tube and passes through the upstream slots in the core, around the center barrier, and out through the downstream slots. Process fluid or nitrogen (the green area in the illustrations below) is loaded outside the tube to maintain a bubble tight seal while not in operation.



# Flexflo Model 887

#### **Product Overview and Applications**

The Flexflo Surge Reliever Model 887 was designed specifically to protect against damage from high-speed transient pressure surges. It is the fastest acting valve in the Flexflo line and is a nitrogen-loaded device, typically operated with a Baker Hughes control panel.

#### **Features and Benefits**

- Initial opening in under 100 milliseconds, and as low as 20 milliseconds to relieve the fastest system surges
- Single moving part for simple operation and maintenance
- Can relieve minor surges without any fluid flow, which means less fluid into a relief tank
- Achieves bubble tight seal even with small debris or dirt present to prevent leaking
- Controlled closing prevents secondary surges
- · Can perform maintenance without taking flanges out of line

#### **Specifications**

4", 6", 8", 10", 12"
100, 150, 200, 250, 300
Carbon Steel
Raised Face Flange, 150, 300, 600 ASME/ANSI B16.5
-40°F to 212°F (-40°C to 100°C)
1200 psid (83 bar)
1480 psid (102 bar)
0-1480 psig (102 bar)

<sup>1.</sup> Limited by Flexflo tube selection and control system selection.

#### **Capacity table**

Valve Size	Class	Performance Curve Slope (C <sub>s</sub> )	Maximum Flow Factor (C <sub>v</sub> )	
4	150/300	2.42	240	
	600	1.46	161	
6	150/300	4.84	479	
	600	3.21	352	
8	150/300	8.59	850	
	600	6.67	731	
10	150/300	11.9	1177	
	600	8.25	905	
12	150/300	17.39	1720	
	600	11.94	1309	



Protects against damage from high speed transient pressure surges

<sup>2. 16&</sup>quot; flanges available.

## Flexflo Model 900TE

#### **Product Overview and Applications**

When gas-loaded, the Flexflo Model 900TE can act as a surge reliever. When operated with a pilot, the Model 900TE is used for backpressure control, pressure reduction, differential pressure control, and relief valve applications in liquid and gas. Its top entry design allows for extremely simple in-line maintenance.

#### **Features and Benefits**

- Top entry design for easy in-line maintenance
- Single moving part for ease of operation and maintenance
- · Low noise
- Rugged design for a long service life

#### **Specifications**

Sizes (inches)	2", 3", 4", 6"
Sizes (DN)	50, 80, 100, 150
Body Materials	Carbon Steel
End Connections	Raised Face Flange, 150, 300, 600 ASME/ANSI B16.5
Working Temperature <sup>1</sup>	-40°F to 212°F (-40°C to 100°C)
Max Operating Differential <sup>1</sup>	1200 psid (83 bar)
Max Emergency Differential <sup>1</sup>	1480 psid (102 bar)
Control Range <sup>1</sup>	0-1480 psig (102 bar)
End Connections  Working Temperature <sup>1</sup> Max Operating Differential <sup>1</sup> Max Emergency Differential <sup>1</sup>	ASME/ANSI B16.5  -40°F to 212°F (-40°C to 100°C)  1200 psid (83 bar)  1480 psid (102 bar)

<sup>1.</sup> Limited by Flexflo tube selection and control system selection.

#### Capacity table

	2″	3″	4"	6″
C <sub>v</sub> (Full Open)	58	94	128.5	304
X <sub>t</sub> (Gas)	0.46	0.5	0.46	0.55
F <sub>L</sub> (Liquid)	0.74	0.77	0.73	0.81



# Allows for extremely simple in-line maintenance

# **A Trusted Business Partner**

A name synonymous with quality, Baker Hughes is a trusted global partner for companies around the world. With a broad range of products and services, Baker Hughes integrated solutions and unique expertise help manage and overcome important challenges in an everevolving industry, while ensuring the responsible and sustainable resource savings our customers have come to expect. Through innovation, breakthrough technology and dedicated teams of global experts, we help you successfully compete—and win—in today's natural gas and industrial landscape.

# **Control Options**



#### **Pilot Operated**

Pilot operated systems use process fluid to control the valve.



#### **Control Panel**

A control panel loads nitrogen, compensates for temperature changes and alerts the user when the nitrogen supply is low.



#### **Loading block**

A loading block loads the jacket of the valve with nitrogen at a set point.



#### **Capacity Boosting Panel**

A capacity boosting panel works as a control panel until a certain overpressure amount is reached. At that point, it allows nitrogen to escape the jacket so the tube can open more, increasing capacity at that overpressure percentage. This control device can also feature alarm and test functions.

### **Direct Sales Office Locations**

**Australia** 

Brisbane Phone: +61-7-3001-4319

Perth

Phone: +61-8-6595-7018

Melbourne

Phone: +61-3-8807-6002

Brazi

Phone: +55-19-2104-6900

Chino

Phone: +86-10-8400-7888

France

Courbevoie

Phone: +33-1-4904-9000

India

Mumbai

Phone: +91-22-8354790

New Delhi

Phone: +91-11-2-6164175

Italy

Phone: +39-081-7892-111

Japan

Tokyo

Phone: +81-03-6871-9008

(orea

Phone: +82-31-620-1736

Malaysia

Phone: +60-3-2161-03228

Mexico

Phone: +52-55-3640-5060

Russia

Veliky Novgorod Phone: +7-8162-55-7898

Moscow

Phone: +7-495-585-1276

Saudi Arabia

Phone: +966-3-341-0278

Singapore

Phone: +65-6861-6100

**South Africa** 

Phone: +27-83-387-9300

South & Central

America and the Caribbean

Phone: +55-12-2134-1201

Spain

Phone: +34-935-877-605

**United Arab Emirates** 

Phone: +971-4-8991-777

**United Kingdom** 

Phone: +44-7919-382-156

**United States** 

Houston, Texas

Phone: +1-713-966-3600

#### Find the nearest local Channel Partner in your area:

valves.bakerhughes.com/contact-us

# **Tech Field Support & Warranty:**

Phone: +1-866-827-5378 valvesupport@bakerhughes.com

valves.bakerhughes.com

