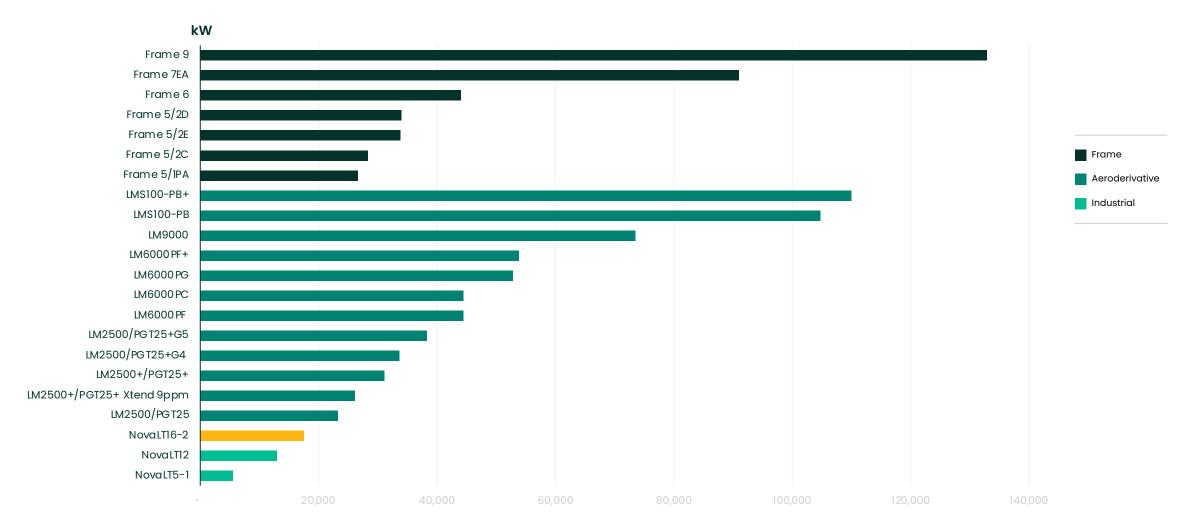


Industry leader in gas turbine technology






NovaLT16

Maximum availability and lowest total cost

NovaLT™16 combines innovation with the best technology of our gas turbine experience, with more than 900 units installed and ~80 million fleet hours.

Designed to minimize environmental impact, the combustion system is capable of reducing CO₂ and NOx emissions down to 15 ppm—and single-digit NOx emissions are available on request.

The engine architecture is equipped with variable nozzle guide vanes, which eliminates bleeding and enables the highest efficiency at part load, reducing CO₂ footprint.



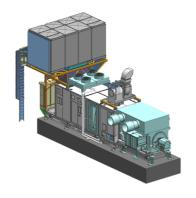
Key features

- 37.5% efficiency in mechanical drive; up to 84% thermal efficiency in combined heat and power
- Flexible operation to 50% of rated speed; ideal in mechanical drive
 —can start with fully pressurized compressor
- 35,000 hours maintenance interval drives lower costs—automapping eliminates seasonal DLN tuning and intermediate boroscopic inspections



Package

Power generation



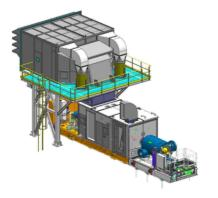
Main skids

- · Gas turbine and main auxiliary systems
- Electric generator and gearbox
 - Total footprint: 15.62 x 3.15 m
 - Total weight: GT skid + EG skid: 134.2 tons

Upper deck

- Filter house, ventilation system, and ducting
- Negative pressure ventilation: 1 x 100% fan

Mechanical drive



Main skids

- · Gas turbine and main auxiliary systems
- · Centrifugal compressor and seal gas panel
 - Total footprint: 18.2 x 3.15 m

Upper deck

- · Filter house, ventilation system, and ducting
- Positive pressure ventilation:
 2 x 100% AC motor-driven axial fans
 (1 main + 1 standby)

Applications

- · Onshore and offshore
- Pipeline, gas storage
- Industrial, and combined heat and power
- · Referenced in:
 - Extreme environments (artic and desert)
 - Single and dual fuel
 - Pipeline, industrial power generation, gas compression

Fast installation and commissioning

- Single-lift package
- Train loop-checks and flushing performed at factory (with UCS job software)
- Shipping standard
- · Multi-skills on site



Datasheet

Power generation

Power	MWe	16.9
Efficiency	%	36.4
NOx	ppm	15
Exhaust	°C	495
Speed	RPM	7,800

Mechanical drive

Power	MWe	17.5
Efficiency	%	37.4
NOx	ppm	15
Exhaust	°C	495
Speed	RPM	7,800

- Single annular combustor technology
- Dry low emission combustion system, capable of <15 ppm NOx at 15% O_2 , from 50% to 100% load
- Max availability: engine swap in 3 days, no intermediate boroscopic inspections
- No seasonal DLN tuning: initial DLN tuning during commissioning (90% shorter than traditional system) and on a four-year basis thereafter (via remote connection)
- No need for gas composition analysis system
- · Gas only and dual fuel (gas + liquid) capability
- 44–57 MWI fuel flexibility, experience recorded outside these limits
- Up to 100% vol H₂ capability, tested on combustion chamber

Package-power gen

LxWxH	m	15.62x3.15x9.52
Weight	tons	134

Package—mech drive

LxWxH	m	12.5x3.15x4.1
Weight	tons	52.9

Main inspections

HGP	hrs	35,000	
Major insp.	hrs	70,000	

ISO conditions with natural gas fuel, ambient temperature 15°C, no inlet or exhaust losses, sea level, 60% relative humidity. Mechanical Package dimensions driven equipment excluded.

